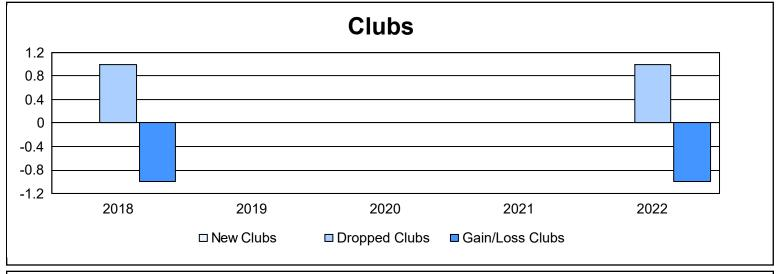
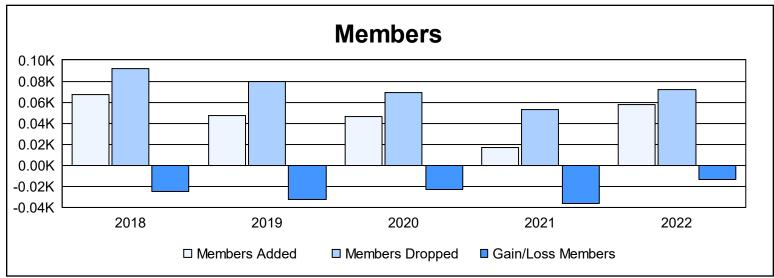
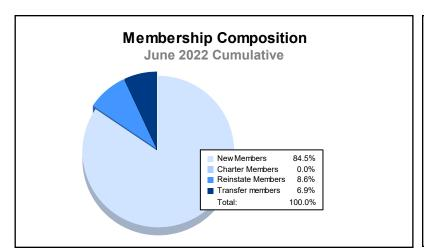
District 28 T

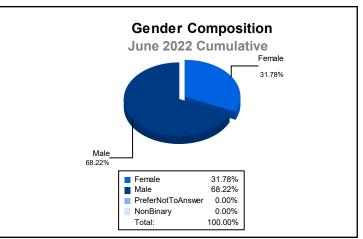
As of June 2022 Cumulative

Year	New Clubs	Dropped Clubs	Gain/ Loss Clubs	New Members	Charter Members	Reinstate Members	Transfer Members	Total Member Added	Total Members Dropped	Gain/ Loss Members
2017-2018	0	1	-1	64	0	3	0	67	92	-25
2018-2019	0	0	0	41	0	5	1	47	80	-33
2019-2020	0	0	0	44	1	0	1	46	69	-23
2020-2021	0	0	0	16	0	0	1	17	53	-36
2021-2022	0	1	-1	49	0	5	4	58	72	-14
Average	0	0	0	43	0	3	1	47	73	-26









MBR0065 Page 2 of 2 5/5/2023 1:37:35PM